Poster Abstract: Simulation analysis and validation of a Fuzzy Link Quality Estimator

Nouha Baccour* [†], Anis Koubâa[†] [‡], Habib Youssef[§], and Mário Alves[†]

*ReDCAD Research Unit, National school of Engineers of Sfax, Sfax, Tunisia.

[†]CISTER Research Unit, Polytechnic Institute of Porto (ISEP/IPP), Portugal.

[‡]Al-Imam Mohamed bin Saud University, College of Computer Science and Information Systems, Riyadh, Saudi Arabia.

[§]Prince Research Unit, University of Sousse, Sousse, Tunisia.

Emails: nabr@isep.ipp.pt, aska@isep.ipp.pt, habib.youssef@fsm.rnu.tn, mjf@isep.ipp.pt

Abstract—We consider the problem of link quality estimation in wireless sensor networks. Existing link quality estimators (e.g. PRR, ETX, Four-bit, and LQI) are only able to assess a single link property, thus providing a partial view on the link quality. It is therefore important, yet challenging, to design link quality estimators that perform holistic link characterization by considering several properties.

In this poster, we propose F-LQE, a novel link quality estimator, that estimates link quality on the basis of four link quality properties namely, packet delivery, asymmetry, stability, and channel quality. Combination of link properties is performed using Fuzzy Logic. We show through extensive TOSSIM simulation that F-LQE outperforms existing link quality estimators.

I. INTRODUCTION

Link quality estimation is a fundamental building block for wireless sensor networks (WSNs), namely for a reliable deployment, resource management and routing . Several link quality estimators (LQEs) have been reported in the literature, including PRR (Packet Reception Ratio), WMEWMA (smoothed PRR) [1], RNP (Required Number of Packet retransmissions) [2], Four-bit (an appriximation of the RNP) [3], LQI (Link Quality Indicator), and ETX (Expected Transmission Count) [4]. Except of *four-bit*, existing LQEs rely on a single metric for link quality assessment. A single link quality metric is not able to provide a holistic characterization of the link [5]. On the other hand, the *Four-bit* estimates link quality by combining individual estimation of uplink and downlink qualities, based on measured RNP and PRR, respectively. All existing LQEs ignore other important properties that have an impact on link quality characterization [5]. Example of such properties are stability and channel quality.

In order to better estimate link quality, it is important, yet challenging, to combine different metrics to assess important link properties and to get a holistic characterization of the link. In this poster, we propose a LQE that combines multiple metrics, using Fuzzy Logic, in order to achieve this goal.

II. F-LQE DESIGN

we resort to Fuzzy Logic to estimate link quality and we propose *F-LQE*, which stands for Fuzzy logic-Link Quality

Estimator. The goodness of the link depends on the goodness of its individual properties. Thus, the proposed LQE combines important link properties, expressed in linguistic terms, in a fuzzy rule. The evaluation of the fuzzy rule returns the degree of membership of the link in the fuzzy subset of good quality links. In the rest of this section we first identify the most important properties that greatly impact the overall quality of the link. Then, we present a Fuzzy Rule that combines these properties to better estimate link quality.

F-LQE combines four link properties to express the goodness of a given link. Each property is assessed by a particular metric:

Packet delivery is measured by SPRR [1], a Smoothed PRR:

$$SPRR(\alpha, w) = \alpha \times SPRR + (1 - \alpha) \times PRR$$
 (1)

The *PRR* is computed as the ratio of the number of successfully received packets to the number of transmitted packets, for each window of *w* received packets. $\alpha \in [0..1]$, controls the smoothness.

Asymmetry is the difference between the uplink *PRR* and the downlink *PRR*, noted as *ASL* (ASymmetry Level).

Stability is the variability level of the link. It is assessed by the stability factor (SF), which is defined as the coefficient-of-variation of *PRR*.

Channel quality is evaluated by the measure of the Signal-to Noise-Ratio (SNR), averaged over w packets, where w is the estimation window .

F-LQE considers each of the aforementioned link properties as a different fuzzy variable. The goodness (i.e. high quality) of a link is characterized by the following rule:

IF the link has high packet delivery AND low asymmetry AND high stability AND high channel quality **THEN** it has high quality.

Here, *high packet delivery, low asymmetry, high stability, high channel quality,* and *high goodness* are linguistic values for the fuzzy variables packet delivery, asymmetry level, stability, channel quality, and quality (refers to link quality). Using and-like compensatory operator of [6], the above rule

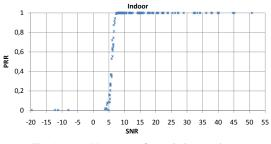


Fig. 1. PRR/SNR curve for an indoor environment.

translates to the following equation of the fuzzy measure of the link i high quality.

$$\mu(i) = \beta.min(\mu_{SPRR}(i), \mu_{ASL}(i), \mu_{SF}(i), \mu_{ASNR}(i)) + (1 - \beta).mean(\mu_{SPRR}(i), \mu_{ASL}(i), \mu_{SF}(i), \mu_{ASNR}(i))$$

 $\mu(i)$ is the membership in the fuzzy subset of high quality links. β is a constant in [0..1]. Recommended values for β are in the range [0.5..0.8] where 0.6 usually gives the best results [7]. μ_{SPRR} , μ_{ASL} , μ_{SF} , and μ_{ASNR} represent membership functions in the fuzzy subsets of high packet delivery, low asymmetry, low stability, and high channel quality, respectively. All membership functions have piecewise linear forms and then have low computation complexity. They are determined by two thresholds, as it is shown by Fig. 2. The choice of the two thresholds, for the membership functions μ_{SPRR} , μ_{ASL} , and μ_{SF} , can be tuned according the application requirements. On the other hand, the choice of the two thresholds for the membership function μ_{ASNR} depends on the environment and the hardware characteristics. They can be determined based on the PRR/ASNR curve, which is in turn determined experimentally. In order to gather the PRR/ASNR curve, we carried out extensive simulations, using TOSSIM 2 simulator [9]. Fig. 1 depicts the PRR/ASNR curve for an indoor environment, plotted based on the same settings that are used in the performance evaluation of LQEs. This curve shows that when ASNR is greater than 9dBm, the PRR is equal to 1, which implies good channel. When ASNR is less than 5 dBm, the *PRR* is less than 0.15 and the channel is bad. In between, a small variation in the ASNR can cause a big difference in the PRR; links are typically in the transitional region and the channel has moderate quality. The PRR/ASNR curve shown in Fig. 1 reassembles that determined empirically in [8], which confirms the realism of TOSSIM physical layer.

The final step toward *F-LQE* computation is detailed in the rest of this section. Let $LQ = 100.\mu(i)$. *LQ* attributes a score to the link, ranging in [0..100]. Using EWMA filter, we smooth *LQ* to get the *F-LQE* metric:

$$FLQE(\alpha, w) = \alpha.FLQE + (1 - \alpha).LQ$$
(3)

where, $\alpha = 0.9$, to provide stable link quality estimates.

III. PERFORMANCE EVALUATION

This section focuses on analyzing and understanding the statistical properties of *F*-*LQE* that imply on its performance

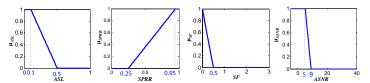


Fig. 2. Definition of membership functions. For instance, for μ_{SPRR} , for values of *SPRR* below 25%, the link is considered totally out of the fuzzy subset of links with high *PRR*. Starting from 95%, the membership to the fuzzy subset of links with high *PRR* is of 1. For values of *SPRR* between 25% and 95%, the membership increases linearly from 0 to 1.

in terms of *reliability* and *stability*. Reliability refers the the ability of the LQE to correctly characterize the real link state and stability is the ability to resist to transient (short-term) variations, also called fluctuations, in link quality. We compare the reliability and stability of *F-LQE* to those of *PRR*, *WMEWMA*, *ETX*, *RNP*, and *four-bit*, using extensive TOSSIM 2 simulation [9].

A. Simulation scenarios

The simulation scenario aims at analyzing the statistical properties of *F-LQE*, independently of any external factor, such as collisions and routing. To achieve this goal, we considered a single-hop network of 10 sensor nodes $(N_1, N_2...N_{10})$ placed in a linear topology. The couple of nodes (N_1, N_i) exchanges data packets then passes the token to (N_1, N_{i+1}) . The above described scenario is simulated 10 times while varying the nodes inter-distance. We choose a history control factor $\alpha = 0.9$ for *four-bit*, as in [3], and $\alpha = 0.6$ for *SPRR*, as suggested in [1]. The estimation window *w* is set to 5 packets.

B. Simulation Results

The performance analysis of *F-LQE* is carried out by comparing its performance, in terms of reliability and stability, to conventional link quality estimators, namely *PRR*, *SPRR*, *ETX*, *RNP*, and *four-bit*.

1) Reliability: The reliability of *F-LQE* is tested by studying (*i*.) the temporal behavior (Fig. 3), and (*ii*.) the distribution of link quality estimates, illustrated by the empirical cumulative distribution function, CDF, (Fig. 4).

Temporal Behavior: Fig. 3 shows the temporal behaviour of F-LQE, its related link quality metrics, and the other conventional link quality estimators, with respect to four different links. From this figure, it can be observed that all link quality estimators agree that the first link (Fig. 3a) is roughly good and the second is roughly bad (Fig. 3b). This is expected since links of good or bad quality are easy to estimate [2], [10], [11]. On the other hand, moderate links which are typically those of the transitional region are more difficult to characterize.

Fig. 3c and Fig. 3d deal with two links of moderate qualities. These figures show that *RNP* and *four-bit* underestimate link quality, and *PRR*, *SPRR*, and *ETX* overestimate link quality, whereas *F-LQE* provides reasonable link quality estimates. Indeed, *PRR*, *SPRR* and *ETX*, which are *PRR*-based estimators,

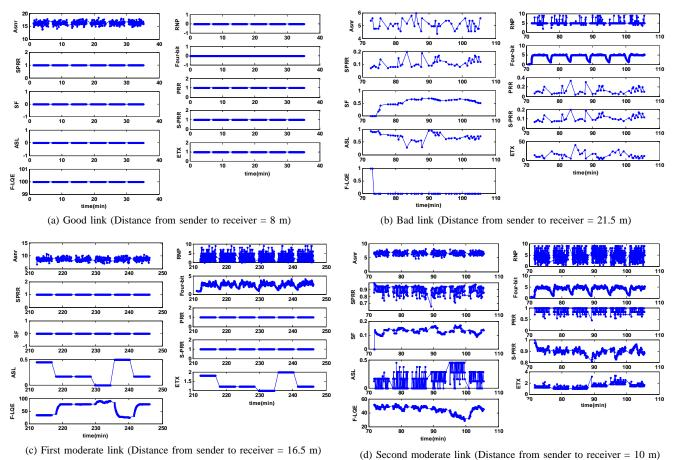


Fig. 3. Temporal behaviour of link quality estimators when faced to links with different qualities

estimate the two links (Fig. 3c and Fig. 3d), to have very good quality or overestimate link quality: Average PRR and SPRR is 1 in Fig. 3c and almost 0.9 in Fig. 3d and average ETX is almost 1.5 transmission/retransmissions (i.e. 0.5 retransmissions) for both links. The reason of this overestimation is the fact that PRR-based link quality estimators are only able to evaluate the link packet delivery property and they are not aware of the number of retransmissions to deliver a packet. A packet that is lost after one retransmission or after n retransmissions will produce the same estimate. On the other hand, four-bit and RNP, which are RNP-based estimators, estimate both links in Fig. 3c and Fig. 3d, to have less goodness, as the average RNP and four-bit is about 3 retransmissions in Fig. 3c and 5 retransmissions in Fig. 3d, shifting from 0 to 9 for RNP, which underestimate link quality. This underestimation is due to the fact that RNP-based link quality estimators are only able to assess the required packet retransmissions and are not able to determine if these packets are received after these retransmissions or not. This discrepancy between PRRbased and RNP-based link quality estimates is justified by the fact that most of the packets transmitted over the two links are correctly received (high PRR) but after a certain number of retransmissions (high RNP). More importantly, each of these link quality estimators assess a single and different

link property.

F-LQE estimates the link not as good as *PRR*-based estimators do, and not as bad as *RNP*-based estimators do. In the following we show how *F-LQE* provides reasonable link quality estimates, which make of it more reliable than conventional link quality estimators, namely *PRR*, *ETX*, *SPRR*, *RNP*, and *four-bit*.

In fact, the link depicted in Fig. 3c has some positive features: (1) good packet delivery and (2) high stability, but it has also some negative features: (3) medium channel quality and (4) high asymmetry. The last two features justify the high number of packet retransmissions. As a results, the average *F-LQE* link quality estimates is 62 (out of 100), which is a reasonable link quality estimate, given the above link properties. The link shown in Fig. 3d is also of moderate quality. The difference with the first link is mainly (1) the channel quality is worse, which justify a higher number of packet retransmissions, and (2) the link is much more instable. There properties make this link (Fig. 3d) having worse quality compared to the first (Fig. 3c): the average *F-LQE* is 45 for the second moderate link against 62 for the first.

Now, let us see more arguments for F-LQE reliability by analyzing the distribution of link quality estimates.

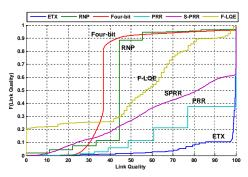


Fig. 4. Empirical CDFs of link quality estimators.

quality estimates distribution: The Link above observations can be confirmed if we look into the CDF plot in Fig. 4. The CDF presented in this figure is obtained based on all the links of one simulation scenario. Further, link quality estimates with respect to link quality estimators have been normalized and transformed to be in the range [0..100], where 0 is the worst link quality and 100 is the best. The aim of this transformation is to better visualize the different link quality estimates having different ranges, in the same X-axe . Fig. 4 shows that PRR, SPRR and ETX overestimate link quality as they estimate most of the links to have good quality. In contrary, RNP and four-bit underestimate link quality as they consider most of the links having bad quality. In between F-LQE provides reasonable link quality estimates (neither overestimate nor underestimate link quality). Furthermore, the distribution of link quality estimates is near to uniform distribution which mean that F-LOE is able to to distinguish between links having different link qualities. These observations confirm the reliability of *F-LQE*.

2) Stability: A link may show transient link quality fluctuations due to many factors principally related to the environment, and also to the nature of low-power radios, which have been shown very prone to noise. Link quality estimators should resist to these fluctuations and provide stable link quality estimates. This property is of paramount importance in wireless sensor networks. For instance, routing protocols have not to reroute information when a link quality show transient degradation, because rerouting is a very energy and time consuming operation.

We measure the sensitivity of the link quality estimators to transient fluctuations by the coefficient of variation of its estimates. Fig. 5 compares the sensitivity (stability) of *F-LQE* with that of *PRR*, *ETX*, *SPRR*, *RNP* and *four-bit*. According this figure, we retain two observations: First, *PRR*-based link quality estimators, including *PRR*, *SPRR*, and *ETX* are the most stable, and *RNP*-based link quality estimators, including *RNP* and four-bit are the most instable. Second *F-LQE* is not the most stable link quality estimator, but its stability is in between *PRR*-based and *RNP*-based link quality estimators, which makes a good balance. We can not blame *F-LQE* on that because a very stable estimator trend to be less responsive to the major changes in link quality. Finally, we believe that *F*-

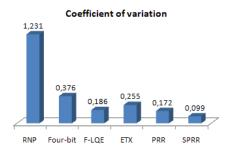


Fig. 5. Sensitivity to transient fluctuation in link quality.

LQE provides a good balance between sensitivity to transient changes and responsiveness to major changes, in link quality.

IV. CONCLUSION

In this poster, we have presented a novel link quality estimator (F-LQE) for wireless sensor networks, that combine several important link properties using Fuzzy Logic to provide a holistic characterization of the link. *F-LQE* has been evaluated extensively by simulation, demonstrating greater performance in terms of reliability and stability, over existing LQEs.

REFERENCES

- A. Woo and D. Culler, "Evaluation of efficient link reliability estimators for low-power wireless networks," EECS Department, University of California, Berkeley, Tech. Rep. UCB/CSD-03-1270, 2003. [Online]. Available: http://www.eecs.berkeley.edu/Pubs/TechRpts/2003/6239.html
- [2] A. Cerpa, J. L. Wong, M. Potkonjak, and D. Estrin, "Temporal properties of low power wireless links: modeling and implications on multi-hop routing," in *MobiHoc '05: Proceedings of the 6th ACM international* symposium on Mobile ad hoc networking and computing. New York, NY, USA: ACM, 2005, pp. 414–425.
- [3] Four-bit implementation. [Online]. Available: http://www.tinyos.net/tinyos-2.x/tos/lib/net/4bitle/
- [4] D. S. J. D. Couto, D. Aguayo, J. Bicket, and R. Morris, "A high-throughput path metric for multi-hop wireless routing," in *MobiCom* '03: Proceedings of the 9th annual international conference on Mobile computing and networking. New York, NY, USA: ACM, 2003, pp. 134–146.
- [5] N. Baccour, A. Koubaa, M. Ben Jamaa, H. Youssef, M. Zuniga, and M. Alves, "A comparative simulation study of link quality estimators in wireless sensor networks," in 17th IEEE/ACM International Symposium on Modelling, Analysis and Simulation of Computer and Telecommunication Systems (MASCOTS'09), 2009.
- [6] R. R. Yager, "On ordered weighted averaging aggregation operators in multicriteria decisionmaking," *IEEE Trans. Syst. Man Cybern.*, vol. 18, no. 1, pp. 183–190, 1988.
- [7] H. Youssef, S. M. Sait, and S. A. Khan, "Fuzzy evolutionary hybrid metaheuristic for network topology design," in EMO '01: Proceedings of the First International Conference on Evolutionary Multi-Criterion Optimization. London, UK: Springer-Verlag, 2001, pp. 400–415.
- [8] D. Lal, A. Manjeshwar, F. Herrmann, E. Uysal-Biyikoglu, and A. Keshavarzian, "Measurement and characterization of link quality metrics in energy constrained wireless sensor networks," *IEEE Global Telecommunications Conference (IEEE GLOBECOM)*, 2003.
- [9] (2009) Tinyos 2. [Online]. Available: http://www.tinyos.net/tinyos-2.x/tos/
- [10] A. Cerpa, N. Busek, and D. Estrin, "Scale: A tool for simple connectivity assessment in lossy environments," Tech. Rep., 2003.
- [11] J. Zhao and R. Govindan, "Understanding packet delivery performance in dense wireless sensor networks," in *SenSys '03: Proceedings of the 1st international conference on Embedded networked sensor systems*. New York, NY, USA: ACM, 2003, pp. 1–13.